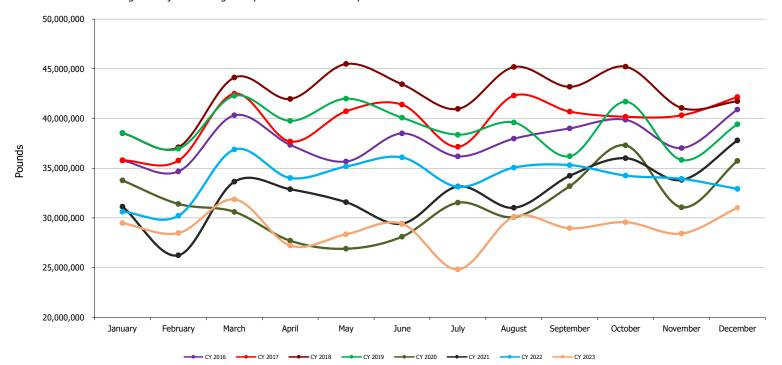


## Detroit Metropolitan Airport (DTW) All Cargo by Month (by Calendar Year)

| Month     | CY 2016     | CY 2017     | CY 2018     | CY 2019     | CY 2020     | CY 2021     | CY 2022     | CY 2023     |
|-----------|-------------|-------------|-------------|-------------|-------------|-------------|-------------|-------------|
| January   | 35,768,423  | 35,800,745  | 38,526,466  | 38,560,543  | 33,774,029  | 31,141,739  | 30,619,540  | 29,471,297  |
| February  | 34,669,592  | 35,764,180  | 37,112,258  | 36,956,055  | 31,410,326  | 26,249,029  | 30,223,164  | 28,470,885  |
| March     | 40,323,849  | 42,498,175  | 44,126,968  | 42,286,160  | 30,610,666  | 33,642,134  | 36,872,004  | 31,881,511  |
| April     | 37,353,444  | 37,678,272  | 41,963,269  | 39,760,871  | 27,705,254  | 32,887,694  | 34,020,143  | 27,230,255  |
| May       | 35,668,509  | 40,727,213  | 45,485,208  | 41,995,285  | 26,897,157  | 31,581,273  | 35,166,650  | 28,351,923  |
| June      | 38,500,692  | 41,403,026  | 43,445,544  | 40,075,584  | 28,110,971  | 29,419,858  | 36,096,352  | 29,408,142  |
| July      | 36,189,962  | 37,155,839  | 40,967,276  | 38,367,749  | 31,533,578  | 33,166,442  | 33,136,104  | 24,827,861  |
| August    | 37,976,981  | 42,300,232  | 45,187,776  | 39,605,227  | 30,091,768  | 31,020,745  | 35,062,534  | 30,112,834  |
| September | 39,008,934  | 40,699,442  | 43,185,545  | 36,200,586  | 33,196,913  | 34,234,073  | 35,309,778  | 28,961,152  |
| October   | 39,865,844  | 40,177,644  | 45,218,899  | 41,689,380  | 37,297,035  | 36,013,626  | 34,261,685  | 29,577,568  |
| November  | 37,028,391  | 40,320,190  | 41,068,999  | 35,830,379  | 31,074,655  | 33,815,768  | 33,926,719  | 28,423,154  |
| December  | 40,904,783  | 42,159,233  | 41,740,098  | 39,428,276  | 35,729,121  | 37,800,104  | 32,925,982  | 31,021,555  |
| Total     | 453,259,404 | 476,684,191 | 508,028,306 | 470,756,095 | 377,431,473 | 390,972,485 | 407,620,655 | 347,738,137 |

<sup>\*</sup>Please note that 2023 Cargo is subject to change as updates are submitted by Airlines

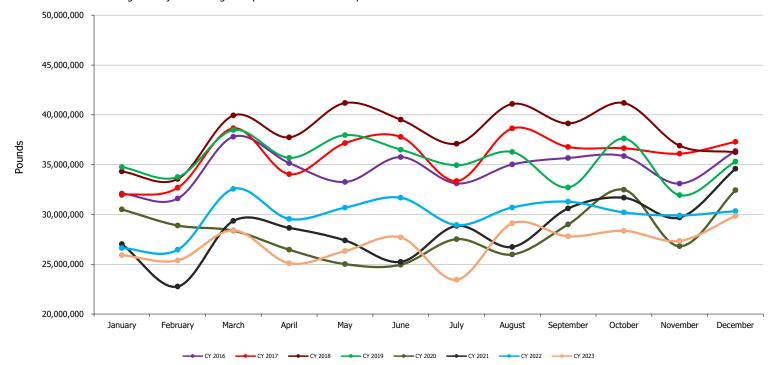




## Detroit Metropolitan Airport (DTW) Air Freight By Month (by Calendar Year)

| Month     | CY 2016     | CY 2017     | CY 2018     | CY 2019     | CY 2020     | CY 2021     | CY 2022     | CY 2023     |
|-----------|-------------|-------------|-------------|-------------|-------------|-------------|-------------|-------------|
| January   | 32,097,291  | 31,955,655  | 34,310,730  | 34,767,866  | 30,500,303  | 27,014,044  | 26,611,597  | 25,912,509  |
| February  | 31,600,530  | 32,666,953  | 33,558,441  | 33,754,639  | 28,887,735  | 22,766,089  | 26,449,849  | 25,386,922  |
| March     | 37,795,730  | 38,655,772  | 39,941,536  | 38,473,476  | 28,361,683  | 29,340,535  | 32,556,205  | 28,403,158  |
| April     | 35,155,046  | 34,041,214  | 37,731,908  | 35,684,085  | 26,458,077  | 28,648,407  | 29,543,491  | 25,094,572  |
| May       | 33,258,287  | 37,153,693  | 41,181,383  | 37,964,943  | 25,005,707  | 27,392,778  | 30,673,625  | 26,320,274  |
| June      | 35,759,216  | 37,783,560  | 39,518,095  | 36,501,794  | 24,950,942  | 25,238,688  | 31,671,656  | 27,685,915  |
| July      | 33,108,691  | 33,355,367  | 37,097,884  | 34,935,519  | 27,513,195  | 28,849,564  | 28,930,437  | 23,435,822  |
| August    | 35,015,609  | 38,630,589  | 41,087,571  | 36,264,040  | 25,980,300  | 26,728,304  | 30,700,767  | 29,102,264  |
| September | 35,664,707  | 36,766,559  | 39,123,295  | 32,705,507  | 28,991,607  | 30,597,690  | 31,281,880  | 27,797,989  |
| October   | 35,848,217  | 36,646,931  | 41,182,324  | 37,619,244  | 32,487,950  | 31,674,797  | 30,192,885  | 28,354,999  |
| November  | 33,088,414  | 36,099,753  | 36,903,768  | 31,935,661  | 26,803,870  | 29,684,878  | 29,896,512  | 27,333,207  |
| December  | 36,369,841  | 37,279,703  | 36,242,774  | 35,305,128  | 32,432,090  | 34,589,435  | 30,332,313  | 29,842,139  |
| Total     | 414,761,579 | 431,035,749 | 457,879,709 | 425,911,902 | 338,373,459 | 342,525,209 | 358,841,217 | 324,669,770 |

<sup>\*</sup>Please note that 2023 Cargo is subject to change as updates are submitted by Airlines

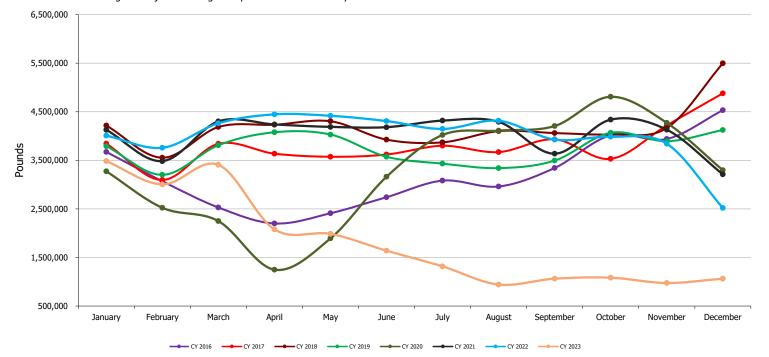




## Detroit Metropolitan Airport (DTW) Air Mail by Month (by Calendar Year)

| Month     | CY 2016    | CY 2017    | CY 2018    | CY 2019    | CY 2020    | CY 2021    | CY 2022    | CY 2023    |
|-----------|------------|------------|------------|------------|------------|------------|------------|------------|
| January   | 3,670,900  | 3,844,667  | 4,215,302  | 3,792,117  | 3,273,493  | 4,127,695  | 4,007,626  | 3,483,936  |
| February  | 3,068,871  | 3,096,463  | 3,553,470  | 3,200,953  | 2,522,384  | 3,482,718  | 3,759,364  | 3,003,867  |
| March     | 2,527,878  | 3,841,616  | 4,184,731  | 3,812,061  | 2,248,122  | 4,301,569  | 4,263,283  | 3,407,136  |
| April     | 2,198,229  | 3,636,592  | 4,230,861  | 4,076,091  | 1,247,133  | 4,239,105  | 4,446,612  | 2,077,605  |
| May       | 2,409,954  | 3,572,675  | 4,303,507  | 4,029,559  | 1,891,450  | 4,187,712  | 4,416,780  | 1,985,932  |
| June      | 2,741,129  | 3,619,244  | 3,927,013  | 3,572,819  | 3,160,029  | 4,181,107  | 4,309,552  | 1,637,901  |
| July      | 3,080,897  | 3,800,377  | 3,869,056  | 3,431,534  | 4,020,383  | 4,316,614  | 4,145,097  | 1,315,050  |
| August    | 2,961,116  | 3,669,188  | 4,099,666  | 3,339,934  | 4,111,468  | 4,291,786  | 4,315,215  | 941,864    |
| September | 3,343,002  | 3,932,281  | 4,061,829  | 3,494,048  | 4,205,274  | 3,635,998  | 3,926,602  | 1,062,258  |
| October   | 4,014,072  | 3,530,113  | 4,035,586  | 4,069,028  | 4,808,683  | 4,338,556  | 3,985,603  | 1,082,748  |
| November  | 3,938,445  | 4,219,780  | 4,164,882  | 3,894,231  | 4,270,686  | 4,129,411  | 3,840,674  | 974,294    |
| December  | 4,532,722  | 4,878,786  | 5,496,080  | 4,122,765  | 3,296,574  | 3,210,533  | 2,518,546  | 1,063,701  |
| Total     | 38,487,215 | 45,641,782 | 50,141,983 | 44,835,140 | 39,055,679 | 48,442,804 | 47,934,954 | 22,036,292 |

<sup>\*</sup>Please note that 2023 Cargo is subject to change as updates are submitted by Airlines





## Detroit Metropolitan Airport (DTW) Small Packages by Month (by Calendar Year)

| Month     | CY 2016 | CY 2017 | CY 2018 | CY 2019 | CY 2020 | CY 2021 | CY 2022 | CY 2023   |
|-----------|---------|---------|---------|---------|---------|---------|---------|-----------|
| January   | 232     | 423     | 434     | 560     | 233     | -       | 317     | 74,852    |
| February  | 191     | 764     | 347     | 463     | 207     | 222     | 13,951  | 80,096    |
| March     | 241     | 787     | 701     | 623     | 861     | 30      | 52,516  | 71,217    |
| April     | 169     | 466     | 500     | 695     | 44      | 182     | 30,040  | 58,078    |
| May       | 268     | 845     | 318     | 783     | -       | 783     | 76,245  | 45,717    |
| June      | 347     | 222     | 436     | 971     | -       | 63      | 115,144 | 84,326    |
| July      | 374     | 95      | 336     | 696     | -       | 264     | 60,570  | 76,989    |
| August    | 256     | 455     | 539     | 1,253   | -       | 655     | 46,552  | 68,706    |
| September | 1,225   | 602     | 421     | 1,031   | 32      | 385     | 101,296 | 100,905   |
| October   | 3,555   | 600     | 989     | 1,108   | 402     | 273     | 83,197  | 139,821   |
| November  | 1,532   | 657     | 349     | 487     | 99      | 1,479   | 189,533 | 115,653   |
| December  | 2,220   | 744     | 1,244   | 383     | 457     | 136     | 75,123  | 115,715   |
| Total     | 10,610  | 6,660   | 6,614   | 9,053   | 2,335   | 4,472   | 844,484 | 1,032,075 |

<sup>\*</sup>Please note that 2023 Cargo is subject to change as updates are submitted by Airlines

<sup>\*</sup>As of February 2022, Royal Jordanian began reporting on small packages instead of air freight

